Q1 What school do you currently attend?

Answered: 85 Skipped: 0

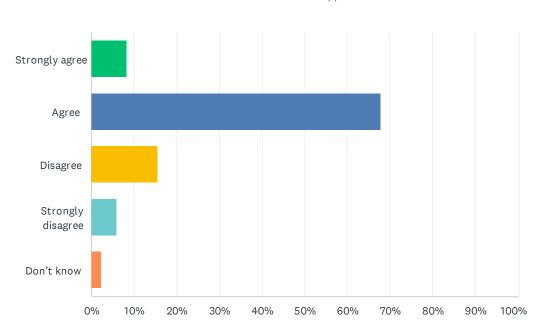


2024-25 EIPS Annual Feedback Survey: For Students

ANSWER CHOICES	RESPONSES	
Ardrossan Junior Senior High	0.00%	0
Bev Facey Community High	0.00%	0
Clover Bar Junior High	0.00%	0
F.R. Haythorne Junior High	0.00%	0
Fort Saskatchewan Christian	0.00%	0
Fort Saskatchewan High	0.00%	0
Fultonvale Elementary Junior High	0.00%	0
Lakeland Ridge	0.00%	0
Lamont High	100.00%	85
Next Step Fort Saskatchewan	0.00%	0
Next Step Sherwood Park	0.00%	0
Next Step Vegreville	0.00%	0
Rudolph Hennig Junior High	0.00%	0
Salisbury Composite High	0.00%	0
Sherwood Heights Junior High	0.00%	0
SouthPointe School	0.00%	0
Strathcona Christian Academy Secondary	0.00%	0
Vegreville Composite High	0.00%	0
TOTAL		85

Q2 At school, my individual learning needs are met.

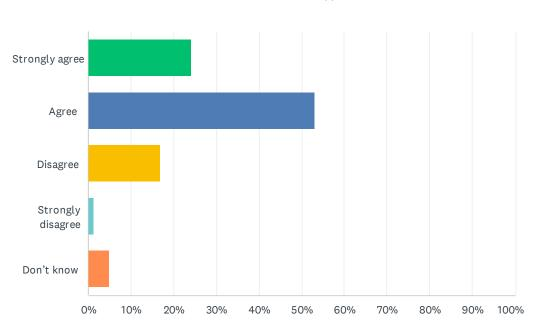




ANSWER CHOICES	RESPONSES	
Strongly agree	8.33%	7
Agree	67.86%	57
Disagree	15.48%	13
Strongly disagree	5.95%	5
Don't know	2.38%	2
TOTAL		84

Q3 At school, I'm encouraged to do my best.

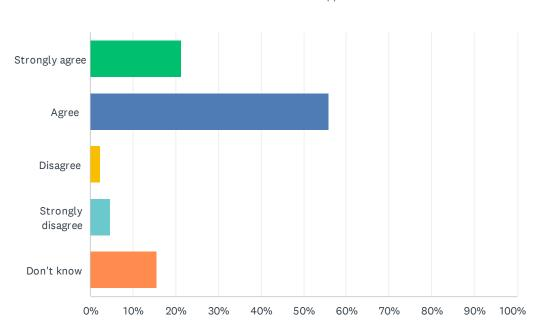




ANSWER CHOICES	RESPONSES	
Strongly agree	24.10%	20
Agree	53.01%	44
Disagree	16.87%	14
Strongly disagree	1.20%	1
Don't know	4.82%	4
TOTAL		83

Q4 I'm demonstrating growth in literacy.

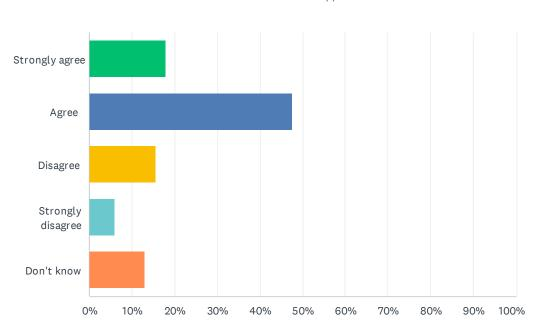




ANSWER CHOICES	RESPONSES	
Strongly agree	21.43%	18
Agree	55.95%	47
Disagree	2.38%	2
Strongly disagree	4.76%	4
Don't know	15.48%	13
TOTAL		84

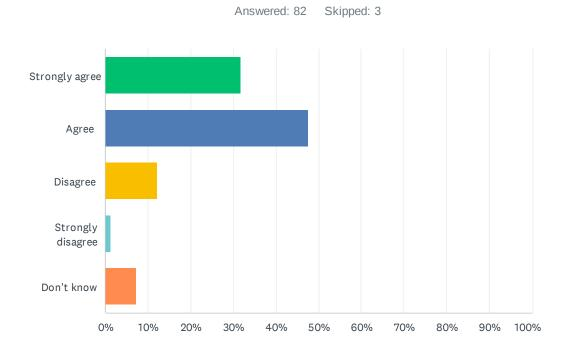
Q5 I'm demonstrating growth in numeracy.





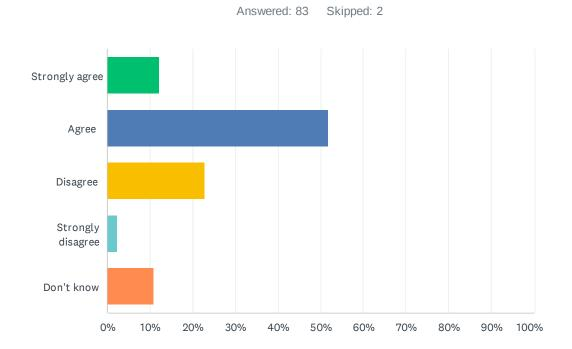
ANSWER CHOICES	RESPONSES	
Strongly agree	17.86%	15
Agree	47.62%	40
Disagree	15.48%	13
Strongly disagree	5.95%	5
Don't know	13.10%	11
TOTAL		84

Q6 I have an understanding of First Nations, Métis and Inuit culture and history.



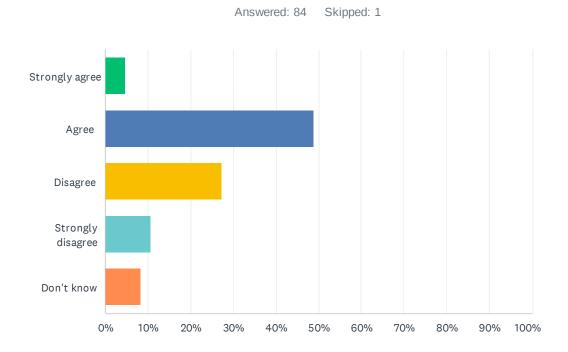
ANSWER CHOICES	RESPONSES	
Strongly agree	31.71%	26
Agree	47.56%	39
Disagree	12.20%	10
Strongly disagree	1.22%	1
Don't know	7.32%	6
TOTAL		82

Q7 I'm learning the knowledge, skills and attitudes necessary to be successful in life.



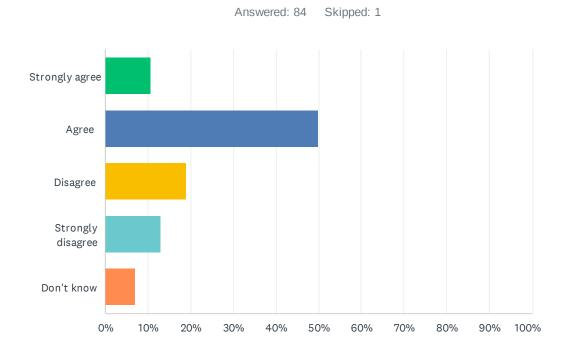
ANSWER CHOICES	RESPONSES	
Strongly agree	12.05%	10
Agree	51.81%	43
Disagree	22.89%	19
Strongly disagree	2.41%	2
Don't know	10.84%	9
TOTAL		83

Q8 I feel supported by my school as I prepare for life beyond high school.



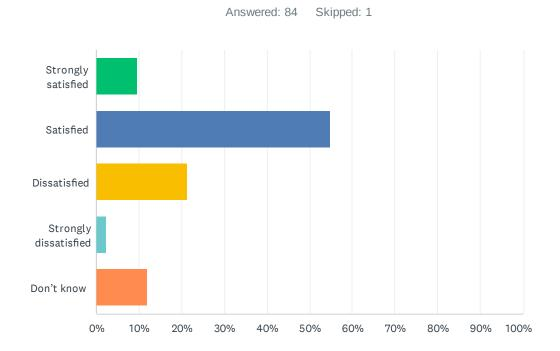
ANSWER CHOICES	RESPONSES	
Strongly agree	4.76%	4
Agree	48.81%	41
Disagree	27.38%	23
Strongly disagree	10.71%	9
Don't know	8.33%	7
TOTAL		84

Q9 I find my school work interesting and am engaged in my learning.



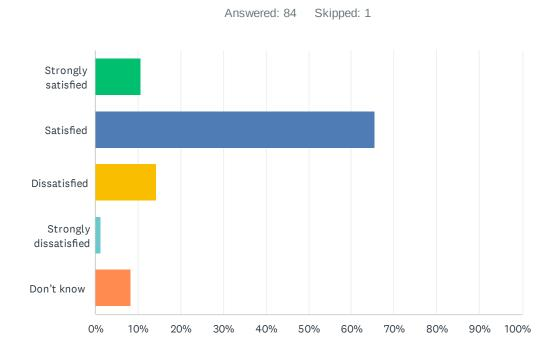
ANSWER CHOICES	RESPONSES	
Strongly agree	10.71%	9
Agree	50.00%	42
Disagree	19.05%	16
Strongly disagree	13.10%	11
Don't know	7.14%	6
TOTAL		84

Q10 How satisfied are you with the quality of education you're receiving at your school?



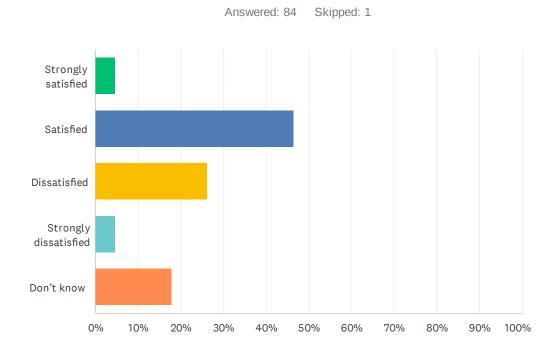
ANSWER CHOICES	RESPONSES	
Strongly satisfied	9.52%	8
Satisfied	54.76%	46
Dissatisfied	21.43%	18
Strongly dissatisfied	2.38%	2
Don't know	11.90%	10
TOTAL		84

Q11 How satisfied are you with the quality of teaching you're receiving?



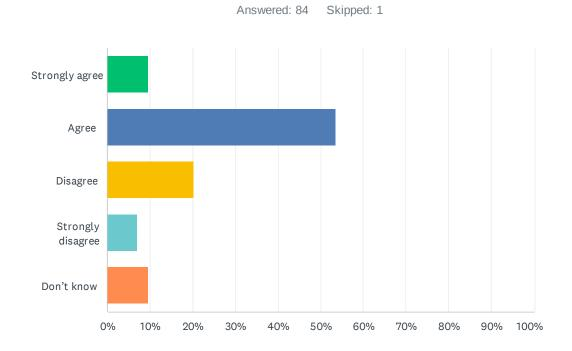
ANSWER CHOICES	RESPONSES	
Strongly satisfied	10.71%	9
Satisfied	65.48%	55
Dissatisfied	14.29%	12
Strongly dissatisfied	1.19%	1
Don't know	8.33%	7
TOTAL		84

Q12 How satisfied are you with the leadership at your school?



ANSWER CHOICES	RESPONSES	
Strongly satisfied	4.76%	4
Satisfied	46.43%	39
Dissatisfied	26.19%	22
Strongly dissatisfied	4.76%	4
Don't know	17.86%	15
TOTAL		84

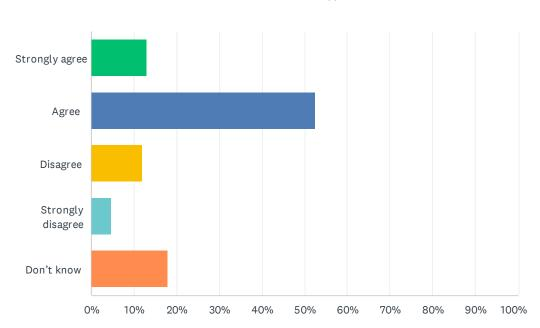
Q13 My school encourages students to be responsible, respectful and engaged citizens.



ANSWER CHOICES	RESPONSES	
Strongly agree	9.52%	8
Agree	53.57%	45
Disagree	20.24%	17
Strongly disagree	7.14%	6
Don't know	9.52%	8
TOTAL		84

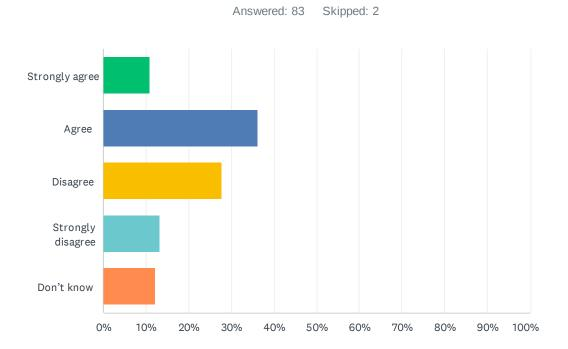
Q14 The staff at my school care about me.





ANSWER CHOICES	RESPONSES	
Strongly agree	13.10%	11
Agree	52.38%	44
Disagree	11.90%	10
Strongly disagree	4.76%	4
Don't know	17.86%	15
TOTAL		84

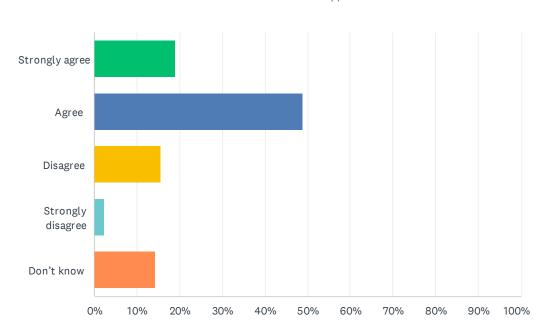
Q15 My school expects students to behave responsibly, and if not, they're dealt with fairly.



ANSWER CHOICES	RESPONSES	
Strongly agree	10.84%	9
Agree	36.14%	30
Disagree	27.71%	23
Strongly disagree	13.25%	11
Don't know	12.05%	10
TOTAL		83

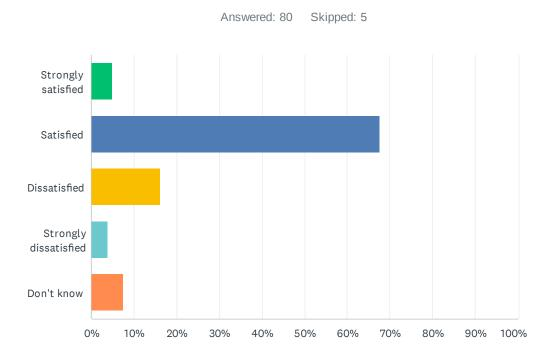
Q16 My school is safe.

Answered: 84 Skipped: 1



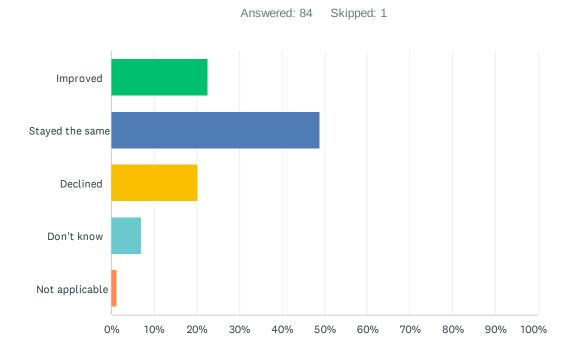
ANSWER CHOICES	RESPONSES	
Strongly agree	19.05%	16
Agree	48.81%	41
Disagree	15.48%	13
Strongly disagree	2.38%	2
Don't know	14.29%	12
TOTAL		84

Q17 How satisfied are you with the resources available to support your learning?



ANSWER CHOICES	RESPONSES	
Strongly satisfied	5.00%	4
Satisfied	67.50%	54
Dissatisfied	16.25%	13
Strongly dissatisfied	3.75%	3
Don't know	7.50%	6
TOTAL		80

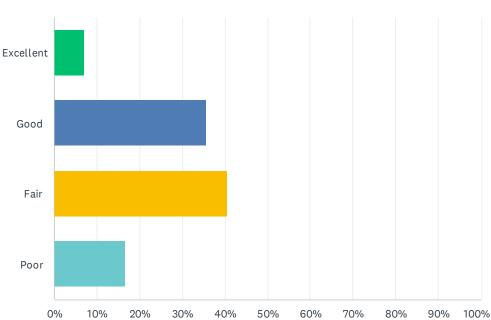
Q18 In your opinion, has the quality of education you've experienced improved, stayed the same or declined in the past three years?



ANSWER CHOICES	RESPONSES	
Improved	22.62%	19
Stayed the same	48.81%	41
Declined	20.24%	17
Don't know	7.14%	6
Not applicable	1.19%	1
TOTAL		84

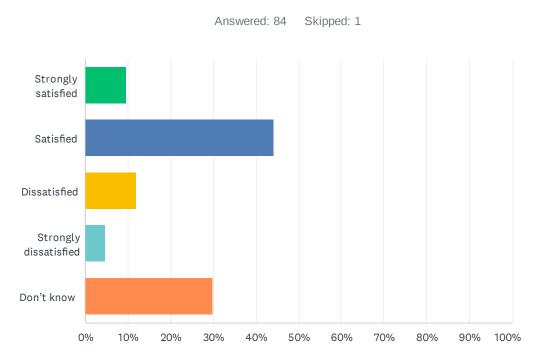
Q19 How do you rate the physical condition of your school?





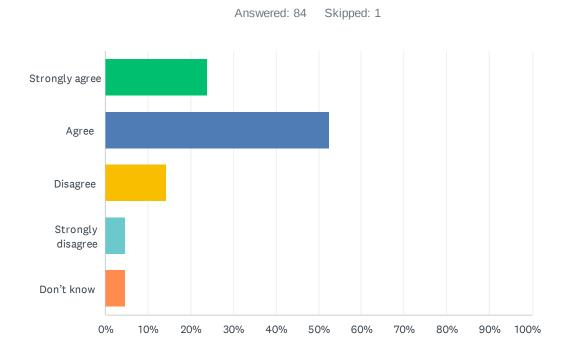
ANSWER CHOICES	RESPONSES	
Excellent	7.14%	6
Good	35.71%	30
Fair	40.48%	34
Poor	16.67%	14
TOTAL		84

Q20 How satisfied are you with the opportunities provided for your parents and caregivers to be involved in your education? Refer to the EIPS Parent Engagement overview for examples of involvement and engagement opportunities that help support student success.



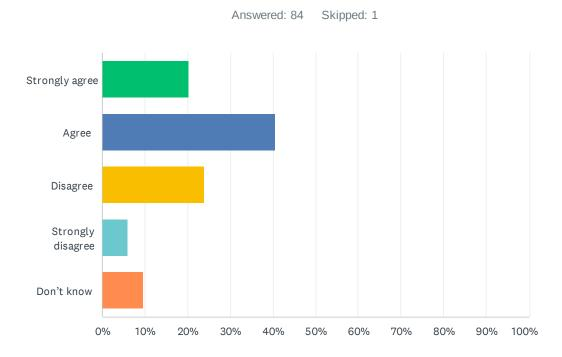
ANSWER CHOICES	RESPONSES	
Strongly satisfied	9.52%	8
Satisfied	44.05%	37
Dissatisfied	11.90%	10
Strongly dissatisfied	4.76%	4
Don't know	29.76%	25
TOTAL		84

Q21 Teachers keep me informed about my progress and achievement in my courses.



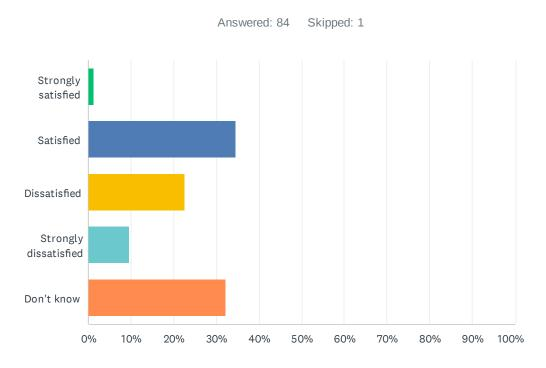
ANSWER CHOICES	RESPONSES	
Strongly agree	23.81%	20
Agree	52.38%	44
Disagree	14.29%	12
Strongly disagree	4.76%	4
Don't know	4.76%	4
TOTAL		84

Q22 I can openly and honestly communicate with teachers, staff and students at my school.



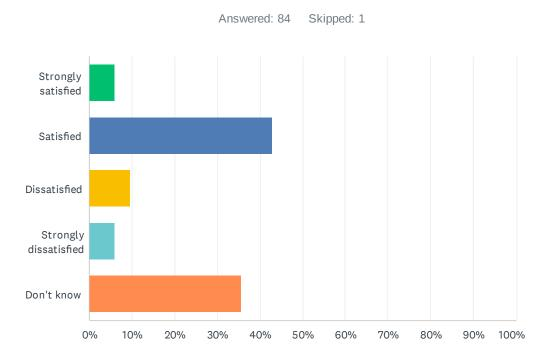
ANSWER CHOICES	RESPONSES	
Strongly agree	20.24%	17
Agree	40.48%	34
Disagree	23.81%	20
Strongly disagree	5.95%	5
Don't know	9.52%	8
TOTAL		84

Q23 How satisfied are you with the Division's commitment to engaging stakeholders—including students—about matters that affect decision-making and public education?Refer to the list of recent public engagement efforts throughout EIPS for examples of involvement and engagement opportunities.



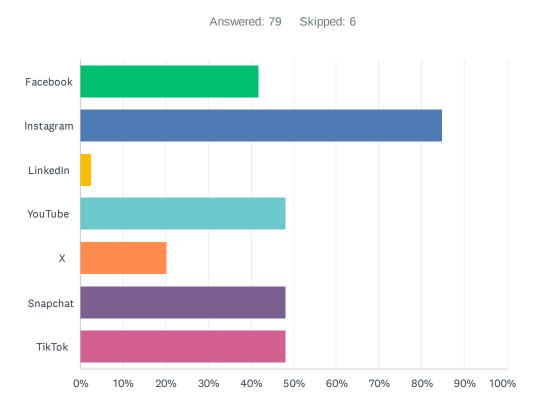
ANSWER CHOICES	RESPONSES	
Strongly satisfied	1.19%	1
Satisfied	34.52%	29
Dissatisfied	22.62%	19
Strongly dissatisfied	9.52%	8
Don't know	32.14%	27
TOTAL		84

Q24 How satisfied are you with the Division's commitment to advocating for public education? Refer to the Board Advocacy page for examples of ongoing advocacy work of the Board of Trustees.



ANSWER CHOICES	RESPONSES	
Strongly satisfied	5.95%	5
Satisfied	42.86%	36
Dissatisfied	9.52%	8
Strongly dissatisfied	5.95%	5
Don't know	35.71%	30
TOTAL		84

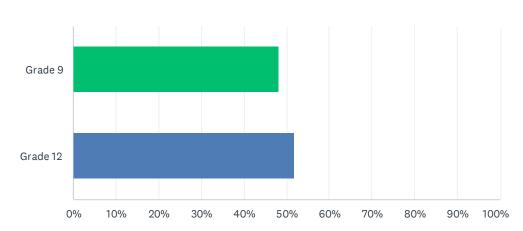
Q25 The Division and schools often share news and information on social media. Which of the following social media platforms do you use? Check all that apply.



ANSWER CHOICES	RESPONSES	
Facebook	41.77%	33
Instagram	84.81%	67
LinkedIn	2.53%	2
YouTube	48.10%	38
x	20.25%	16
Snapchat	48.10%	38
TikTok	48.10%	38
Total Respondents: 79		

Q26 What grade are you currently in?





ANSWER CHOICES	RESPONSES	
Grade 9	48.19%	40
Grade 12	51.81%	43
TOTAL		83